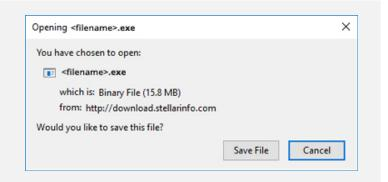


Stellar Converter for Database

Steps to Install



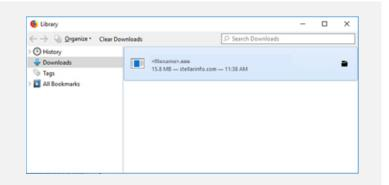
When Opening Dialog Box Appears Click Save File



Step 2

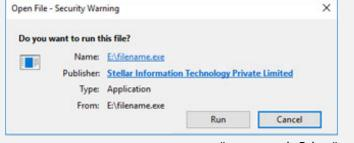
When Downloads Windows Appears

Double-Click the File



Step 3

When Security Warning Dialog Box Appears, Click Run



"screen-win3.jpg"

System Requirements:

Processor: Compatibile con Intel (x64)

Operating Systems: Windows 11, 10, 8.1, 7 & Windows Server 2016, 2012