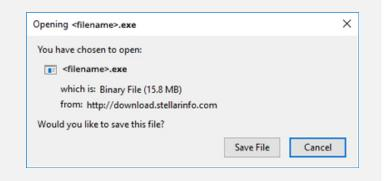


# Stellar Undelete Email for Outlook

## Steps to Install



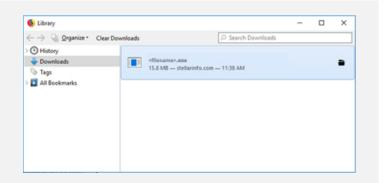
When Opening Dialog Box Appears Click Save File



#### Step 2

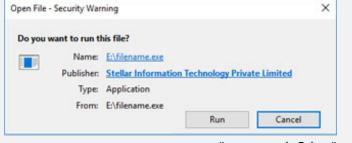
When Downloads Windows Appears

Double-Click the File



### Step 3

When Security Warning Dialog Box Appears, Click Run



"screen-win3.jpg"

#### **System Requirements:**

Processor: Intel compatible (x64-based processor)

Operating Systems: Windows 11, 10, 8.1, 8